FAO SPECIFICATIONS AND EVALUATIONS FOR AGRICULTURAL PESTICIDES

FENITROTHION

O,O-dimethyl O-4-nitro-m-tolyl phosphorothioate



FOOD AND AGRICULTURE ORGANIZATION of THE UNITED NATIONS

	Page
DISCLAIMER	
INTRODUCTION	1
PART ONE	
SPECIFICATIONS FOR FENITROTHION	2
FENITROTHION INFORMATION	3
FENITROTHION TECHNICAL MATERIAL (JANUARY 2010)	4
FENITROTHION WETTABLE POWDER (JANUARY 2010)	6
FENITROTHION EMULSIFIABLE CONCENTRATE (JANUARY 2010)	9
FENITROTHION ULTRA LOW VOLUME LIQUID (JANUARY 2010)	12

PART TWO

EVALU	ATIONS OF FENITROTHION	14
2009	FAO/WHO EVALUATION REPORT ON FENITROTHION	15
	SUPPORTING INFORMATION	19
	ANNEX 1: HAZARD SUMMARY PROVIDED BY PROPOSER	25
	ANNEX 2: REFERENCES	30

DISCLAIMER¹

FAO specifications are developed with the basic objective of promoting, as far as practicable, the manufacture, distribution and use of pesticides that meet basic quality requirements.

Compliance with the specifications does not constitute an endorsement or warranty of the fitness of a particular pesticide for a particular purpose, including its suitability for the control of any given pest, or its suitability for use in a particular area. Owing to the complexity of the problems involved, the suitability of pesticides for a particular purpose and the content of the labelling instructions must be decided at the national or provincial level.

Furthermore, pesticides which are manufactured to comply with these specifications are not exempted from any safety regulation or other legal or administrative provision applicable to their manufacture, sale, transportation, storage, handling, preparation and/or use.

FAO disclaims any and all liability for any injury, death, loss, damage or other prejudice of any kind that may arise as a result of, or in connection with, the manufacture, sale, transportation, storage, handling, preparation and/or use of pesticides which are found, or are claimed, to have been manufactured to comply with these specifications.

Additionally, FAO wishes to alert users to the fact that improper storage, handling, preparation and/or use of pesticides can result in either a lowering or complete loss of safety and/or efficacy.

FAO is not responsible, and does not accept any liability, for the testing of pesticides for compliance with the specifications, nor for any methods recommended and/or used for testing compliance. As a result, FAO does not in any way warrant or represent that any pesticide claimed to comply with a FAO specification actually does so.

¹ This disclaimer applies to all specifications published by FAO.

INTRODUCTION

FAO establishes and publishes specifications* for technical material and related formulations of agricultural pesticides, with the objective that these specifications may be used to provide an international point of reference against which products can be judged either for regulatory purposes or in commercial dealings.

From 2002, the development of FAO specifications follows the **New Procedure**, described in the Manual on Development and Use of FAO and WHO Specifications for Pesticides, which is available only on the internet through the FAO and WHO web sites. This **New Procedure** follows a formal and transparent evaluation process. It describes the minimum data package, the procedure and evaluation applied by FAO and the Experts of the FAO/WHO Joint Meeting on Pesticide Specifications (JMPS). [Note: prior to 2002, the Experts were of the FAO Panel of Experts on Pesticide Specifications, Registration Requirements, Application Standards and Prior Informed Consent, which now forms part of the JMPS, rather than the JMPS.]

FAO Specifications now only apply to products for which the technical materials have been evaluated. Consequently from the year 2000 onwards the publication of FAO specifications under the **New Procedure** has changed. Every specification consists now of two parts namely the specifications and the evaluation report(s):

- **Part One**: **The Specification** of the technical material and the related formulations of the pesticide in accordance with chapters 4 to 9 of the "Manual on development and use of FAO and WHO specifications for pesticides".
- **Part Two:** The Evaluation Report(s) of the plant protection product reflecting the evaluation of the data package carried out by FAO and the JMPS. The data are to be provided by the manufacturer(s) according to the requirements of Appendix A, annex 1 or 2 of the "Manual on the development and use of FAO specifications for plant protection products" and supported by other information sources. The Evaluation Report includes the name(s) of the manufacturer(s) whose technical material has been evaluated. Evaluation reports on specifications are added in a chronological order to this report.

FAO specifications under the **New Procedure** do not necessarily apply to nominally similar products of other manufacturer(s), nor to those where the active ingredient is produced by other routes of manufacture. FAO has the possibility to extend the scope of the specifications to similar products but only when the JMPS has been satisfied that the additional products are equivalent to that which formed the basis of the reference specification.

Specifications bear the date (month and year) of publication of the current version. Dates of publication of the earlier versions, if any, are identified in a footnote. Evaluations bear the date (year) of the meeting at which the recommendations were made by the JMPS.

* NOTE: PUBLICATIONS ARE AVAILABLE ON THE INTERNET AT http://www.fao.org/agriculture/crops/core-themes/theme/pests/pm/jmps/ps/en/

PART ONE

SPECIFICATIONS

FENITROTHION	Page
FENITROTHION INFORMATION	3
FENITROTHION TECHNICAL MATERIAL (JANUARY 2010)	4
FENITROTHION WETTABLE POWDER (JANUARY 2010)	6
FENITROTHION EMULSIFIABLE CONCENTRATE (JANUARY 2010)	9
FENITROTHION ULTRA LOW VOLUME LIQUID (JANUARY 2010)	12

FENITROTHION

INFORMATION

Common name

fenitrothion (BSI, E-ISO, (*m*) F-ISO, ESA, BAN)

Synonyms

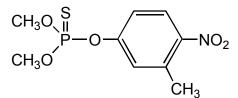
sumithion, MEP

Chemical names

IUPAC: O, O-dimethyl O-4-nitro-m-tolyl phosphorothioate

CA: O, O-dimethyl O-(3-methyl-4-nitrophenyl) phosphorothioate

Structural formula



Molecular formula C₉H₁₂NO₅PS Relative molecular mass 277.25 CAS Registry number 112-14-5 CIPAC number 35

Identity tests

HPLC retention time, IR spectrum.

FENITROTHION TECHNICAL MATERIAL

FAO specification 35/TC (January 2010*)

This specification, which is PART ONE of this publication, is based on an evaluation of data submitted by the manufacturer whose name is listed in the evaluation report (35/2009). It should be applicable to TC produced by this manufacturer but it is not an endorsement of those products, nor a guarantee that they comply with the specifications. The specification may not be appropriate for TC produced by other manufacturers. The evaluation report (35/2009), as PART TWO, form an integral part of this publication.

1 **Description**

The material shall consist of fenitrothion together with related manufacturing impurities and, below its decomposition (boiling) point (Note 1), shall be a pale yellow to yellowish brown oil, faint characteristic odour, free from visible extraneous matter and added modifying agents.

2 Active ingredient

2.1 Identity tests (CIPAC 35/TC/m3/2) (Notes 2 & 3)

The active ingredient shall comply with an identity test and, where the identity remains in doubt, shall comply with at least one additional test.

2.2 Fenitrothion content (CIPAC 35/TC/m3/3) (Note 2)

The fenitrothion content shall be declared (not less than 930 g/kg) and, when determined, the average measured content shall not be lower than the declared minimum content.

3 Relevant impurities

3.1 **S-methyl fenitrothion** (CIPAC 35/TC/m3/4) (Note 4)

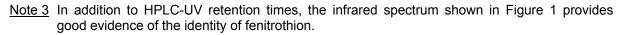
Maximum: 5 g/kg.

3.2 **Tetramethyl pyrophosphorothioate (TMPP)** (CIPAC 35/TC/m3/5) (Note 5) Maximum: 3 g/kg.

Note 1 The melting point should be in the range -1 - +1°C, the decomposition point is around 210°C (the boiling point cannot be determined). Fenitrothion is always used at temperatures well below the decomposition point.

<u>Note 2</u> The normal phase HPLC methods (CIPAC/4602) for the determination of fenitrothion in TC, WP, EC and UL formulations were accepted as full CIPAC methods in 2009. Prior to their publication in Handbook N, copies of the methods may be obtained through the CIPAC website, <u>http://www.cipac.org/prepubme.htm</u>.

^{*} Specifications may be revised and/or additional evaluations may be undertaken. Ensure the use of current versions by checking at: http://www.fao.org/agriculture/crops/core-themes/theme/pests/pm/jmps/ps/en/.



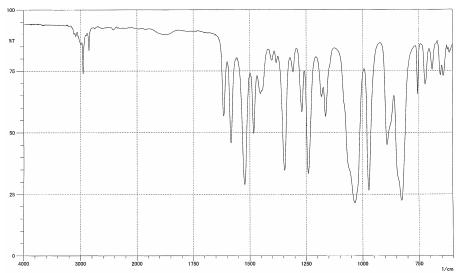


Figure 1. Infrared spectrum of fenitrothion.

- <u>Note 4</u> The independent laboratory validated HPLC-UV method (CIPAC/4602) for the determination of the relevant impurity S-methyl fenitrothion in fenitrothion TC, WP, EC and UL formulations was adopted by CIPAC in 2007 and is available through the CIPAC website, <u>http://www.cipac.org/cipacpub.htm</u>.
- <u>Note 5</u> The peer validated capillary GC-FID method (CIPAC/4660) for the determination of the relevant impurity tetramethyl pyrophosphorothioate (TMPP) in fenitrothion TC, WP, EC and UL formulations was adopted by CIPAC in 2009 and is available through the CIPAC website, <u>http://www.cipac.org/cipacpub.htm</u>.

FENITROTHION WETTABLE POWDER

FAO specification 35/WP (January 2010*)

This specification, which is PART ONE of this publication, is based on an evaluation of data submitted by the manufacturer whose name is listed in the evaluation report (35/2009). It should be applicable to relevant products of this manufacturer, and those of any other formulators who use only TC from the evaluated source. The specification is not an endorsement of those products, nor a guarantee that they comply with the specification. The specification may not be appropriate for the products of other manufacturers who use TC from other sources. The evaluation report (35/2009), as PART TWO, form an integral part of this publication.

1 **Description**

The material shall consist of a homogeneous mixture of technical fenitrothion, complying with the requirements of FAO specification 35/TC (January 2010), together with filler(s) and any other necessary formulants. It shall be in the form of a fine powder, free from visible extraneous matter and hard lumps.

2 Active ingredient

2.1 Identity tests (CIPAC 35/WP/m3/2) (Notes 1 & 2)

The active ingredient shall comply with an identity test and, where the identity remains in doubt, shall comply with at least one additional test.

2.2 Fenitrothion content (CIPAC 35/WP/m3/3) (Note 1)

The fenitrothion content shall be declared (g/kg) and, when determined, the average content measured shall not differ from that declared by more than the following tolerance.

Declared content in g/kg	Tolerance
above 250 up to 500 g/kg	± 5% of the declared content
Note: the upper limit is included in the range.	

3 Relevant impurities

3.1 **S-methyl fenitrothion** (CIPAC 35/WP/m3/4) (Note 3)

Maximum: 2.5% of the fenitrothion content found under clause 2.2.

- 3.2 **Tetramethyl pyrophosphorothioate (TMPP)** (CIPAC 35/WP/m3/5) (Note 4) Maximum: 0.3 % of the fenitrothion content found under clause 2.2.
- 3.3 **Water** (MT 30.5, CIPAC Handbook J, p.120, 2000) Maximum: 30 g/kg.

^{*} Specifications may be revised and/or additional evaluations may be undertaken. Ensure the use of current versions by checking at: http://www.fao.org/agriculture/crops/core-themes/theme/pests/pm/imps/ps/en/

4 **Physical properties**

- 4.1 **pH range** (MT 75.3, CIPAC Handbook J, p.131, 2000) pH range: 4 to 7.
- 4.2 Wet sieve test (MT 185, CIPAC Handbook K, p.149, 2003)Maximum: 2% retained on a 75 μm test sieve.
- 4.3 **Suspensibility** (MT 184, CIPAC Handbook K, p.142, 2003) (Notes 5 & 6)

A minimum of 70% of the fenitrothion content found under 2.2 shall be in suspension after 30 min in CIPAC standard water D at $30 \pm 2^{\circ}C$ (Note 7).

4.4 **Persistent foam** (MT 47.2, CIPAC Handbook F, p.152, 1995) (Note 8)

Maximum: 30 ml after 1 min.

4.5 Wettability (MT 53.3, CIPAC Handbook F, p.164, 1995)

The formulation shall be completely wetted in 1 min without swirling.

5 Storage stability

5.1 **Stability at elevated temperature** (MT 46.3, CIPAC Handbook J, p.128, 2000)

After storage at $54 \pm 2^{\circ}$ C for 14 days, the determined average active ingredient content must not be lower than 90%, relative to the determined average content found before storage (Note 9), and the formulation shall continue to comply with the clauses for:

- S-methyl fenitrothion (3.1),
- tetramethyl pyrophosphorothioate (TMPP) (3.2),
- pH range (4.1),
- wet sieve test (4.2),
- suspensibility (4.3),
- wettability (4.5),
- Note 1 The normal phase HPLC methods (CIPAC/4602) for the determination of fenitrothion in TC, WP, EC and UL formulations were accepted as full CIPAC methods in 2009. Prior to their publication in Handbook N, copies of the methods may be obtained through the CIPAC website, <u>http://www.cipac.org/prepubme.htm</u>.
- <u>Note 2</u> In addition to HPLC-UV retention times, the infrared spectrum shown in Figure 1, attached to the specification for fenitrothion TC, provides good evidence of the identity of fenitrothion.
- Note 3 The independent laboratory validated HPLC-UV method (CIPAC/4602) for the determination of the relevant impurity S-methyl fenitrothion in fenitrothion TC, WP, EC and UL formulations was adopted by CIPAC in 2007 and is available through the CIPAC website, http://www.cipac.org/cipacpub.htm.
- <u>Note 4</u> The peer validated capillary GC-FID method (CIPAC/4660) for the determination of the relevant impurity tetramethyl pyrophosphorothioate (TMPP) in fenitrothion TC, WP, EC and UL formulations was adopted by CIPAC in 2009 and is available through the CIPAC website, <u>http://www.cipac.org/cipacpub.htm</u>.
- <u>Note 5</u> The formulation should be tested at the highest and lowest rates of use recommended by the supplier, provided it does not exceed the conditions given in method MT 184.

- Note 6 This test will normally only be carried out after the heat stability test 5.1.
- <u>Note 7</u> Chemical assay is the only fully reliable method to measure the mass of active ingredient still in suspension. However, simpler methods such as gravimetric and solvent extraction determination may be used on a routine basis provided that these methods have been shown to give results equal to those of chemical assay. In case of dispute, the chemical method shall be the "referee method".
- <u>Note 8</u> The mass of sample to be used in the test should be at the highest rate of use recommended by the supplier. The test is to be conducted in CIPAC standard water D.
- <u>Note 9</u> Samples of the formulation taken before and after the storage stability test should be analyzed concurrently after the test in order to reduce the analytical error.

FENITROTHION EMULSIFIABLE CONCENTRATE

FAO specification 35/EC (January 2010*)

This specification, which is PART ONE of this publication, is based on an evaluation of data submitted by the manufacturer whose name is listed in the evaluation report (35/2009). It should be applicable to relevant products of this manufacturer, and those of any other formulators who use only TC from the evaluated source. The specification is not an endorsement of those products, nor a guarantee that they comply with the specification. The specification may not be appropriate for the products of other manufacturers who use TC from other sources. The evaluation report (35/2009), as PART TWO, form an integral part of this publication.

1 **Description**

The material shall consist of technical fenitrothion, complying with the requirements of FAO specification 35/TC (January 2010), dissolved in suitable solvents together with any other necessary formulants. It shall be in the form of a stable homogeneous liquid, free from visible suspended matter and sediment, to be applied as an emulsion after dilution in water.

2 Active ingredient

2.1 Identity tests (CIPAC 35/EC/m3/2) (Notes 1 & 2)

The active ingredient shall comply with an identity test and, where the identity remains in doubt, shall comply with at least one additional test.

2.2 **Fenitrothion content** (CIPAC 35/EC/m3/3) (Note 1)

The fenitrothion content shall be declared (g/kg or g/l at $20 \pm 2^{\circ}$ C, Note 3) and, when determined, the average content measured shall not differ from that declared by more than the following tolerances.

Declared content in g/kg or g/l at 20 ± 2°C	Tolerance
above 250 up to 500	± 5% of the declared content
above 500	± 25 g/kg or g/l
Note: the upper limit is included in the range.	

3. Relevant impurities

3.1 **S-methyl fenitrothion** (CIPAC 35/EC/m3/4) (Note 4)

Maximum: 2.5% of the fenitrothion content found under clause 2.2.

3.2 **Tetramethyl pyrophosphorothioate (TMPP)** (CIPAC 35/WP/m3/5) (Note 5) Maximum: 0.3 % of the fenitrothion content found under clause 2.2.

^{*} Specifications may be revised and/or additional evaluations may be undertaken. Ensure the use of current versions by checking at: http://www.fao.org/agriculture/crops/core-themes/theme/pests/pm/jmps/ps/en/.

3.3 Water (MT 30.5, CIPAC Handbook J, p.120, 2000) Maximum: 2 g/kg.

4 **Physical properties**

- 4.1 **pH range** (MT 75.3, CIPAC Handbook J, p.131, 2000) pH range: 3 to 6.
- 4.2 **Emulsion stability and re-emulsification** (MT 36.3, CIPAC Handbook K, p.137, 2003) (Note 6)

The formulation, when diluted at $30 \pm 2^{\circ}C$ with CIPAC standard waters A and D, shall comply with the following.

Time after dilution	Limits of stability
0 h	Initial emulsification complete
0.5 h	"Cream", maximum: 0.5 ml
2 h	"Cream", maximum: 1 ml "Free oil", maximum: 0.5 ml
24 h	Re-emulsification complete
24.5 h	"Cream", maximum: 0.5 ml "Free oil", maximum: trace
Note: tests after 24 h are required only where results at 2 h are in doubt.	

4.3 **Persistent foam** (MT 47.2, CIPAC Handbook F, p.152, 1995) (Note 7) Maximum: 50 ml after 1 min.

5 Storage stability

5.1 Stability at 0°C (MT 39.3, CIPAC Handbook J, p.126, 2000)

After storage at 0 \pm 2°C for 7 days, the volume of solid and/or liquid which separate shall not be more than 0.3 ml.

5.2 **Stability at elevated temperature** (MT 46.3, CIPAC Handbook J, p.128, 2000)

After storage at 54 \pm 2°C for 14 days, the determined average active ingredient content must not be lower than 95% relative to the determined average content found before storage (Note 8) and the product shall continue to comply with the clauses for:

- S-methyl fenitrothion (3.1),
- tetramethyl pyrophosphorothioate (TMPP) (3.2),
- pH range (4.1),
- emulsion stability and re-emulsification (4.2).

- <u>Note 1</u> The normal phase HPLC methods (CIPAC/4602) for the determination of fenitrothion in TC, WP, EC and UL formulations were accepted as full CIPAC methods in 2009. Prior to their publication in Handbook N, copies of the methods may be obtained through the CIPAC website, <u>http://www.cipac.org/prepubme.htm</u>.
- <u>Note 2</u> In addition to HPLC-UV retention times, the infrared spectrum shown in Figure 1, attached to the specification for fenitrothion TC, provides good evidence of the identity of fenitrothion.
- Note 3 If the buyer requires both g/kg and g/l at 20°C, then in case of dispute the analytical results shall be calculated as g/kg.
- <u>Note 4</u> The independent laboratory validated HPLC-UV method (CIPAC/4602) for the determination of the relevant impurity S-methyl fenitrothion in fenitrothion TC, WP, EC and UL formulations was adopted by CIPAC in 2007 and is available through the CIPAC website, http://www.cipac.org/cipacpub.htm
- <u>Note 5</u> The peer validated capillary GC-FID method (CIPAC/4660) for the determination of the relevant impurity tetramethyl pyrophosphorothioate (TMPP) in fenitrothion TC, WP, EC and UL formulations was adopted by CIPAC in 2009 and is available through the CIPAC website, <u>http://www.cipac.org/cipacpub.htm</u>.
- <u>Note 6</u> The test will normally only be carried out after the heat stability test 5.2. Emulsion stability should be tested with the formulation at 1.0 % concentration.
- <u>Note 7</u> The mass of sample to be used in the test should be at the highest rate of use recommended by the supplier. The test is to be conducted in CIPAC standard water D.
- <u>Note 8</u> Samples of the formulation taken before and after the storage stability test should be analyzed concurrently after the test in order to reduce the analytical error.

FENITROTHION ULTRA LOW VOLUME LIQUID

FAO specification 35/UL (January 2010*)

This specification, which is PART ONE of this publication, is based on an evaluation of data submitted by the manufacturer whose name is listed in the evaluation report (35/2009). It should be applicable to relevant products of this manufacturer, and those of any other formulators who use only TC from the evaluated source. The specification is not an endorsement of those products, nor a guarantee that they comply with the specification. The specification may not be appropriate for the products of other manufacturers who use TC from other sources. The evaluation report (35/2009), as PART TWO, form an integral part of this publication.

1 **Description**

The material shall consist of technical fenitrothion, complying with the requirements of FAO specification 35/TC (January 2010), together with any other necessary formulants. It shall be in the form of a clear umber, stable homogeneous liquid, free from visible suspended matter and sediment.

2 Active ingredient

2.1 Identity tests (CIPAC 35/UL/m3/2) (Notes 1 & 2)

The active ingredient shall comply with an identity test and, where the identity remains in doubt, shall comply with at least one additional test.

2.2 Fenitrothion content (CIPAC 35/UL/m3/3) (Note 1)

The fenitrothion content shall be declared (g/kg or g/l at $20 \pm 2^{\circ}$ C, Note 3) and, when determined, the average content measured shall not differ from that declared by more than the following tolerances.

Declared content in g/kg or g/l at 20 ± 2°C	Tolerance
above 250 up to 500	± 5% of the declared content
above 500	± 25 g/kg or g/l
Note: the upper limit is included in the range.	

3 Relevant impurities

3.1 **S-methyl fenitrothion** (CIPAC 35/UL/m3/4) (Note 4)

Maximum: 2.0% of the fenitrothion content found under clause 2.2.

3.2 **Tetramethyl pyrophosphorothioate (TMPP)** (CIPAC 35/UL/m3/5) (Note 5) Maximum: 0.3 % of the fenitrothion content found under clause 2.2.

^{*} Specifications may be revised and/or additional evaluations may be undertaken. Ensure the use of current versions by checking at: http://www.fao.org/agriculture/crops/core-themes/theme/pests/pm/jmps/ps/en/.

3.3 Water (MT 30.5, CIPAC Handbook J, p.120, 2000) Maximum: 2 g/kg.

4 **Physical properties**

4.1 **pH range** (MT 75.3, CIPAC Handbook J, p.131, 2000) pH range: 3 to 6.

5 Storage stability

5.1 Stability at 0°C (MT 39.3, CIPAC Handbook J, p.126, 2000)

After storage at $0 \pm 2^{\circ}$ C for 7 days, the volume of solid and/or liquid which separate shall not be more than 0.3 ml.

5.2 **Stability at elevated temperature** (MT 46.3, CIPAC Handbook J, p.128, 2000)

After storage at $54 \pm 2^{\circ}$ C for 14 days, the determined average active ingredient content must not be lower than 95% relative to the determined average content found before storage (Note 6) and the product shall continue to comply with the clauses for:

- S-methyl fenitrothion (3.1),
- tetramethyl pyrophosphorothioate (TMPP) (3.2),
- pH range (4.1).
- <u>Note 1</u> The normal phase HPLC methods (CIPAC/4602) for the determination of fenitrothion in TC, WP, EC and UL formulations were accepted as full CIPAC methods in 2009. Prior to their publication in Handbook N, copies of the methods may be obtained through the CIPAC website, <u>http://www.cipac.org/prepubme.htm</u>.
- <u>Note 2</u> In addition to HPLC-UV retention times, the infrared spectrum shown in Figure 1, attached to the specification for fenitrothion TC, provides good evidence of the identity of fenitrothion.
- Note 3 If the buyer requires both g/kg and g/l at 20°C, then in case of dispute the analytical results shall be calculated as g/kg.
- Note 4 The independent laboratory validated HPLC-UV method (CIPAC/4602) for the determination of the relevant impurity S-methyl fenitrothion in fenitrothion TC, WP, EC and UL formulations was adopted by CIPAC in 2007 and is available through the CIPAC website, <u>http://www.cipac.org/cipacpub.htm</u>.
- <u>Note 5</u> The peer validated capillary GC-FID method (CIPAC/4660) for the determination of the relevant impurity tetramethyl pyrophosphorothioate (TMPP) in fenitrothion TC, WP, EC and UL formulations was adopted by CIPAC in 2009 and is available through the CIPAC website, <u>http://www.cipac.org/cipacpub.htm</u>.
- <u>Note 6</u> Samples of the formulation taken before and after the storage stability test should be analyzed concurrently after the test in order to reduce the analytical error.

PART TWO

EVALUATION REPORTS

FENITROTHION

Page

2009	FAO/WHO evaluation report based on data submitted by					
	Sumitomo (TC, WP, EC, UL)	15				
	Supporting Information	19				
	Annex 1: Hazard summary provided by proposer	25				
	Annex 2: References	30				

FENITROTHION

FAO/WHO EVALUATION REPORT 35/2009

Recommendations

The Meeting recommended the following.

- (i) the specifications for fenitrothion TC, WP, EC and UL proposed by Sumitomo Chemical Co. Ltd., as amended, should be adopted by FAO.
- (ii) the specifications for fenitrothion TC, WP and EC proposed by Sumitomo Chemical Co. Ltd., as amended, should be adopted by WHO.
- (iii) the existing FAO specifications for fenitrothion TC, DP, WP, OL, EC (1988) and UL (1997), and the existing WHO specifications for fenitrothion TC, EC (1999) and WP (1989), should be withdrawn.

Appraisal

The Meeting considered data and information submitted by Sumitomo Chemical Co. Ltd. for the review of existing FAO specifications for fenitrothion TC, DP, WP, OL, EC (1988) and UL (1997), and the existing WHO specifications for fenitrothion TC, EC (1999) and WP (1989).

Fenitrothion is not under patent.

Fenitrothion was evaluated by the FAO/WHO JMPR and WHO/IPCS several times and Environmental Health Criteria 133 were published in 1992. It was evaluated and reviewed by the US EPA in 1975 and by Japanese Ministry of Health and Welfare in 1975. Fenitrothion was evaluated by the WHO/IPCS in 1990 and by the FAO/WHO JMPR in 1969, 1974, 1977, 1982, 1983, 1984, 1986, 1988 and 2000.

The draft specification and the supporting data were provided by the manufacturer and proposer, Sumitomo Chemical Co., Ltd. in October 2006. The specifications were updated in March 2007. Following the JMPS meeting in June 2007, the method of analysis for the active ingredient fenitrothion was changed from GC to HPLC and was consequently validated by a full CIPAC collaborative trial (CIPAC/4603/R).

It was initially accepted by JMPS that the only relevant impurity in the proposer's TC was S-methyl fenitrothion but it was assessed later that other impurities could also occur and in some cases be relevant. Discussions in 2008 between JMPS and the proposer on other potential relevant impurities confirmed that the impurity tetramethyl pyrophosphorothioate (TMPP) could be relevant. The proposer accepted this, developed a method and peer validated it. The final updated specifications were provided by Sumitomo Chemical Co., Ltd in April 2009.

Fenitrothion is a slightly volatile, non-systemic organophosphorus insecticide of low water-solubility, classified as fat-soluble. Hydrolysis in solution is slow but photolysis is relatively rapid. It is of short persistence in animals, plants, soil and water and therefore bioaccumulation is unlikely to occur.

The proposed minimum purity of the fenitrothion TC is 930 g/kg, but the five (5) batch analysis data gave a mean result which was higher.

Confidential information on the manufacturing processes and impurity profiles was provided by the proposer. The impurity data presented by Sumitomo was essentially the same as those presented by the company to the Australian authorities for the purposes of registration. The Australian Pesticide and Veterinary Medicine Authority (APVMA) commented that "the chemistry and quality control data (manufacturing process, purity and impurities etc.) submitted by Sumitomo in support of the FAO and WHO specifications for fenitrothion active constituent are similar to those assessed by the APVMA for approval of the active constituent (approval number 44499)".

The content of the relevant impurity, S-methyl fenitrothion (O,S-dimethyl O-4-nitro-m-tolyl phosphorothioate), was ≤ 1 g/kg and less than manufacturing limit of 5 g/kg, set by the proposer in all batch tests. This compound has higher acute toxicity than fenitrothion. The references state that S-methyl fenitrothion is a relevant impurity.

There were no other relevant impurities in the fenitrothion of the proposer, Sumitomo Chemical Co., Ltd. However, it was determined by JMPS that there is one potential relevant impurity which could be present in fenitrothion TC produced by other manufacturing processes. This relevant impurity is tetramethyl pyrophosphorothioate (TMPP), also referred to in the references as POP.

This compound has a higher acute toxicity than fenitrothion. The references state that tetramethyl pyrophosphorothioate is a relevant impurity. A manufacturing limit for tetramethyl pyrophosphorothioate (TMPP) of 3 g/kg was set by the proposer but the 5 batch analysis data demonstrated that the concentration was always \leq 1 g/kg.

Fenitrothion is a phosphorothionate and other compounds of this type are known to have the potential to isomerize in storage, to form a potentially more toxic S-alkyl isomer. A manufacturing limit of 5 g/kg for S-methyl fenitrothion (O,S-dimethyl O-4-nitro-*m*-tolyl phosphorothioate) was based on a 5 batch analysis with the mass balance of a 1000 g/kg total fenitrothion plus impurities from the manufacturing process. S-methyl fenitrothion cannot be a precursor impurity in any of the raw materials, due to the design and steps involved in the manufacturing process which is used in the production of fenitrothion TC. S-methyl fenitrothion can increase in concentration during storage of fenitrothion TC or formulations in the presence of compounds such as anionic surfactants and at elevated temperatures.

A small increase in S-methyl fenitrothion concentration was found in the formulations during the CIPAC storage test at 54°C for 14 days. The higher temperatures are such that they rarely are attained in practice although summer daytime maximum temperatures > 50°C are possible in storage buildings in tropical countries. For practical purposes, this is normally considered to be the most stringent test of storage stability.

Acute toxicity data was available for S-methyl fenitrothion.

Tetramethyl pyrophosphorothioate (TMPP) may be produced during the manufacturing process of fenitrothion.

The specification for TMPP was based on the toxicity data and by calculation using the JMPS formulae for determining the toxicity of potential relevant impurities. The "Manual on development and use of FAO and WHO specifications for pesticides", guidelines in sections 3.1 D and 4.4, were used to assess the impurity TMPP as relevant and the formula given in Appendix J was used for the determination of the maximum concentration limit set in the specifications.

Acute toxicity data was available for tetramethyl pyrophosphorothioate (TMPP).

A GC-FID method was developed by Sumitomo for TMPP in 2008. A peer validation study of the GC-FID method for TMPP was conducted by Sumitomo and the results were reported to, and adopted by, the CIPAC Meeting in 2009.

Phosphorothioates also generally have a tendency to undergo air oxidation during storage, to form the corresponding oxons. The oxons are usually more potent inhibitors of acetylcholinesterase, although they are not necessarily more toxic, because they may also be metabolized more rapidly. There is one oxon which may possibly be formed but this may not become a relevant impurity in fenitrothion formulations.

The only toxicologically relevant impurities are S-methyl fenitrothion and tetramethyl pyrophosphorothioate (TMPP).

The previous analytical method for determination of fenitrothion using packed column GC-FID, was a full CIPAC method. A new updated GC method, based on capillary column, was under development. However it was discovered that the relevant impurity S-methyl fenitrothion can be formed during GC analysis and this would indicate that the product had degraded when this was not the case. Sumitomo proposed development of a method for fenitrothion based on HPLC.

Method for the determination of fenitrothion content by normal phase HPLC was adopted by CIPAC. The CIPAC trial of the method was started in late 2006 and the results of the large scale collaborative trial were reported at the CIPAC Meeting in 2008. The method was accepted as a full CIPAC method in 2009.

Method for the determination of S-methyl fenitrothion content by HPLC was adopted by CIPAC. The results of the peer validation of the method were prepared by Sumitomo and were reported at the CIPAC Meeting in 2007.

Method for the determination of tetramethyl pyrophosphorothioate (TMPP) content by capillary GC-FID and internal standardisation was adopted by CIPAC. The CIPAC peer validation of the method was started in 2008 and the results were reported, and adopted, at the CIPAC Meeting in 2009.

Details on the CIPAC methods of the determination of fenitrothion, S-methyl fenitrothion and tetramethyl pyrophosphorothioate (TMPP) content by HPLC and GC are available through the CIPAC pre-published methods scheme before their publication into the next CIPAC Handbook N.

The methods used to produce the data on the range of physico-chemical properties and chemical composition are all referenced CIPAC, AOAC and OECD or validated in-house methods. The reports contained the required validation data incorporating calibrations, recoveries, replicate experiments, significant or special reagents and special analytical conditions.

The JMPS asked the proposer to evaluate the requirement for the inclusion of clauses for water, as a relevant impurity, and pH as a physical property in the TC and formulations.

A limit for water was not given for the TC specification and it is not required. It is assessed that the water content in the TC is limited by (i) separation of the oil / solvent mixture at the end of the manufacturing process, which excludes any water

present, and (ii) the low affinity the oil, fenitrothion, has for water. Therefore the water clause is not included in the TC specification.

A pH range clause is not required for the TC as fenitrothion is an oil. The manufacturing impurities would not produce any pH effects on the TC. Therefore a pH clause is not included in the TC specification.

The limits for water as a relevant impurity in the WP, EC and UL specifications are required due to the possibility of water being present in the formulants. Water can contribute to the degradation of fenitrothion.

It has been confirmed that S-methyl fenitrothion can increase during storage, so its concentration must be determined in all formulations after the test of stability at elevated temperature. The presence of water has an adverse effect on the physico-chemical properties of the WP, EC and UL. Therefore the clause for water must be included in the specifications for EC, WP and UL.

A pH range must be given for the WP, EC and UL. The rate of degradation of fenitrothion could be increased by an acidic pH of less than 3 as quoted in the specifications. The pH must be greater than 9 to cause hydrolysis as shown in the study HM-0094. Fenitrothion, like many other organophosphate pesticides, is hydrolysed by strong alkali. Therefore the pH clause giving the range must be included in the specifications for WP, EC and UL.

The proposed specification for the TC was in accordance with the requirements of the FAO/WHO Manual. The proposed specifications for the WP, EC and UL were also in accordance with the requirements of the FAO/WHO Manual.

SUPPORTING INFORMATION

FOR

EVALUATION REPORT 35/2009

Uses

Fenitrothion is an insecticide, acetylcholinesterase inhibitor. It is used in agriculture, horticulture, forestry and public health against chewing and sucking insects on rice, cereals, fruits, vegetables, stored grains, cotton, etc., for agriculture and flies, mosquitoes and cockroaches in public health use.

Identity of the active ingredient

Common name

fenitrothion (BSI, E-ISO, (m) F-ISO, ESA, BAN)

Synonyms

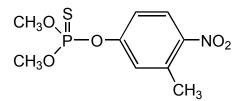
sumithion, MEP

Chemical names

IUPAC: O, O-dimethyl O-4-nitro-m-tolyl phosphorothioate

CA: O, O-dimethyl O-(3-methyl-4-nitro-phenyl) phosphorothioate

Structural formula



Molecular formula

C₉H₁₂NO₅PS Relative molecular mass 277.25 CAS Registry number 112-14-5

CIPAC number

35

Identity tests

HPLC retention time, IR spectrum.

Physico-chemical properties of fenitrothion

Parameter	Value(s) and conditions	Purity %	Method reference and study number
Vapour pressure	1.48 x 10^{-4} Pa at 10° C 6.76 x 10^{-4} Pa at 20° C 1.57 x 10^{-3} Pa at 25° C (interpolated) 3.39 x 10^{-3} Pa at 30° C	99.1%	EPA 830.7950 / OECD 104 / EEC A.4 (HP-0136)
Melting point, boiling point and/or	Melting point: -1°C - +1°C	99.2%	OECD 102 / EEC A.1 (HP-0140)
temperature of decomposition	Boiling point: fenitrothion began to decompose at around 210°C and it was impossible to determine the boiling point. Decomposition temperature: around 210°C	99.1%	OECD 103 (HP-0133)
Solubility in water	19.0 mg/L at 20 ± 0.5 °C (in distilled water)	99.1%	OECD 105 (HP-0137)
Octanol/water partition coefficient	Log Pow = 3.319 ± 0.080 at 25°C	99.3%	OECD 107 (HP-0145)
Hydrolysis characteristics	Half-life = 100-101 days at $25 \pm 1^{\circ}$ C at pH 9 Half-life = 180-186 days at $25 \pm 1^{\circ}$ C at pH 7 Half-life = 191-200 days at $25 \pm 1^{\circ}$ C at pH 5	>99%	EPA 161-1 (HM-0094)
Photolysis characteristics	Half-life = $3.33-3.65$ days at 25 ± 1 °C at pH 5 under light condition Half-life = $70.8-140.9$ days at $25 \pm 1^{\circ}$ C at pH 5 under dark condition	>99%	EPA 161-2 (HM-0093)
Dissociation characteristics	Not applicable (On basis on the structure of the test material, it is not considered that the reaction of giving or receiving proton will occur in water solution containing fenitrothion)	-	-

Table 1. Physico-chemical properties of pure fenitrothion

Table 2. Chemical composition and properties of fenitrothion technical material (TC)

The chemical composition of the TC, the methods for testing it and the limits proposed for the TC, comply with the requirements of the FAO/WHO manual (March 2006 revision of the 1st edition). These data are confidential and has been evaluated, but only the summarised results are presented in the specification document supplied by Sumitomo.

Manufacturing process, maximum limits for impurities ≥1 g/kg, 5 batch analysis data	Confidential information supplied and held on file by FAO and WHO. Mass balances were 100.4-100.5%. Percentages of unknowns were 0%
Declared minimum fenitrothion content	930 g/kg
Relevant impurities ≥ 1 g/kg and maximum limits for them	S-methyl fenitrothion (<i>O</i> ,S-dimethyl <i>O</i> -4-nitro- <i>m</i> -tolyl phosphorothiolate) Maximum limit: 5 g/kg tetramethyl pyrophosphorothioate (TMPP) Maximum limit: 3 g/kg
Relevant impurities < 1 g/kg and maximum limits for them	None
Stabilizers or other additives and maximum limits for them	None
Melting or boiling temperature range of the TC	Boiling point: fenitrothion began to decompose at around 210°C and it was impossible to determine the boiling point

Background information on toxicology / ecotoxicology

The data provided by Sumitomo outlined the toxicology (acute, irritation and sensitization and sub-acute to chronic), mutagenicity and ecotoxicological profile of the fenitrothion technical material.

Acute toxicity was low in Rats, Rabbits, Guinea Pigs, in both males and females in general toxicity and neurotoxicity terms, as shown by the LD50, LC50, NOELs and NOAELs. The Hershberger assay in Rats showed no anti-androgenicity or androgenicity.

Fenitrothion is unlikely to pose a carcinogenic risk to humans.

Fenitrothion was not genotoxic in a range of studies in vitro and in vivo.

Fenitrothion is not persistent in soil and leaching is not significant. Therefore there is negligible risk to following crops or of groundwater contamination. Volatilization is a significant dissipative process in the environment although, once in the vapour phase, fenitrothion is short-lived. Transport to surface water via spray drift poses a risk to aquatic species, although the duration of exposure is brief because fenitrothion dissipates in microbially active natural water systems with a half-life of less than one week. The compound will also tend to migrate to sediment.

Health risks for avian and mammalian species following the consumption of treated vegetation, grain and contaminated insects are likely to be low. The low long-term risk to insectivorous species and birds grazing on treated grassland is not likely to arise due to:

(i) the high acute toxicity of fenitrothion to insects, preventing residue build-up in this food source;

- (ii) the generally low persistence of fenitrothion in the environment; and
- (iii) the rapid decline of residues in species forming the diet.

Aquatic organisms (fish and invertebrates) are potentially at risk, especially in the event of overspray to static water bodies. However buffer zones appropriate to each crop and monitoring wind direction to prevent spray drift should ensure that aqueous concentrations remain below the environmentally acceptable concentrations even in the event of multiple applications. Although fenitrothion is fat-soluble, the rates of biotransformation and excretion of metabolites largely mitigate bioconcentration. Label warnings are intended to minimise the risks to fish.

The risks to algal species, earthworms, soil micro-organisms and sewage bacteria are considered to be low, even in worst-case scenarios, without taking into consideration the rapid dissipation processes that occur in the environment.

Fenitrothion is extremely toxic to honeybees and highly toxic to non-target arthropods. However, it does not have growth inhibitory activity and the effects of treatment are relatively short-lived. Most beneficial insect populations would recover quite rapidly. Label warnings are intended to minimise the risks to honeybees.

Soil microbiological processes are generally unaffected by use of fenitrothion on agricultural land.

It is used in agriculture and for public health use.

An acceptable daily intake (ADI) of 0-0.005 mg/kg body weight was established in 2000. The IPCS hazard classification of fenitrothion is: moderately hazardous, class II.

Formulations and co-formulated active ingredients

The main formulation types available are EC, WP and UL.

Fenitrothion is not co-formulated with other pesticides in UL and WP formulations.

These UL and WP formulations are registered and sold in Saudi Arabia, Sri Lanka, Thailand, Malaysia, Vietnam, Brazil, Australia, Argentina, Colombia and Venezuela.

Methods of analysis and testing

The previous analytical method for the active ingredient (including identity tests) was Sumitomo Chemical, 1983, HA-0139. The fenitrothion is determined by GC on a 3% Polyphenyl ether (7 Rings) / Chromosorb W (HP, 80-100 mesh) column with FID and with internal standardisation using fluorenthene. The CIPAC method was been adopted as a GC method on packed column.

A new method for fenitrothion, based on HPLC and external standardisation, is used by Sumitomo and are the methods referred to in the specifications for fenitrothion products.

The methods used for the determination of relevant (toxicologically significant) impurities are:

(i) S-methyl fenitrothion, which is based on normal phase HPLC using a μ Bondapak CN column with UV detection at 254 nm.

(ii) TMPP, which is based on capillary GC using a DB1 column with FID detection and an internal standard.

Test methods for determination of physico-chemical properties of the technical active ingredient were OECD and USEPA, while those for the formulations were CIPAC, as indicated in the specifications.

Physical and chemical properties of formulations

The physical properties, the methods for testing them and the limits proposed for the EC, WP and UL formulations, comply with the requirements of the FAO/WHO manual (March 2006 revision of the 1st edition). These results are presented as determined or calculated values in the supporting documents supplied by Sumitomo as shown in the reference section.

Containers and packaging

No special requirements for containers and packing have been identified.

Expression of the active ingredient

The active ingredient is expressed as fenitrothion, in g/kg or alternatively for liquid formulated products, in g/l. In case of dispute, the analytical result is expressed as g/kg.

ANNEX 1

HAZARD SUMMARY PROVIDED BY THE PROPOSER

Notes:

- (i) The proposer confirmed that the toxicological and ecotoxicological data included in the summary below were derived from fenitrothion having impurity profiles similar to those referred to in the table above.
- (ii) The conclusions expressed in the summary below are those of the proposer, unless otherwise specified.

Notes:

Acute toxicity was low in Rats, Rabbits, Guinea Pigs, in both males and females in general toxicity and neurotoxicity terms, as shown by the LD50, LC50. NOELs and NOAELs. The Hershberger assay in Rats showed no anti-androgenicity or androgenicity.

Fenitrothion is unlikely to pose a carcinogenic risk to humans.

Fenitrothion was not genotoxic in a range of studies *in vitro* and *in vivo*.

Table A. Toxicology profile of the fenitrothion technical material, based on acute toxicity, irritation and sensitization

Species	Test		Guideline, duration, doses and conditions	Result	Study number
Rats, male & female	Acute oral	96.6%	Dose levels: 600, 1000, 1400, 1800, 2200, 2600, 3000 mg/kg	LD_{50} = 1700 mg/kg bw for male, 1720 mg/kg bw for female	HT-0353
Rats, male & female	Acute dermal	97.2%	Dose levels: 310, 625, 1250, 2500, 5000 mg/kg	LD_{50} = 890 mg/kg bw for male, 1200 mg/kg bw for female	HT-0187
	Acute inhalation	96.6%	4 hours whole body exposure, Dose levels: 3.91, 8.90, 38.2, 1010, 2210 mg/m ³	$LC_{50} = >2210 \text{ mg/m}^3 \text{ for}$ male, >2210 mg/m ³ for female	HT-0352
Rabbits, male & female	Skin irritation	96.5%	Dose levels: 0.5 ml	Negative	HT-0201
Rabbits, male & female	Eye irritation	96.5%	Dose levels: 0.5 ml	Unwashed: Minimal Washed: Negative	HT-0201
Guinea pigs	Skin sensitization	97.2%	Landsteiner-Draize's method	Negative	HT-0181
Rats	Acute neurotoxicity	94.3%	Dose levels: 12.5, 50, 200mg/kg for males, 50, 200, 800mg/kg for female	NOAEL: 12.5 mg/kg/day for male, not demonstrated for female	HT-0512

Table B. Toxicology profile of the technical material based on repeated administration (sub-acute to chronic)

Species	Test	Purity %	Guideline, duration, doses and conditions	Result	Study number
Rats, male & female	Subacute feeding toxicity	Unknown	6 months Dose levels: 10, 30, 150 ppm	NOAEL:10 ppm (0.59 mg/kg/day for males, 0.64 mg/kg/day for females)	HT-0538
Rats, male & female	Subacute feeding neurotoxicity	94.3%	3 months Dose levels: 6, 20, 60, 200 ppm	General toxicity NOAEL: 20 ppm (1.32 mg/kg/day for males, 1.56 mg/kg/day for females) Neurotoxicity NOAEL: 200 ppm (13.8 mg/kg/day) for males, 60 ppm (4.85 mg/kg/day) for females	HT-0520
Dogs, male & female	Subacute feeding toxicity	96.8%	1 year Dose levels: 5, 10, 50 ppm	NOEL: 10 ppm NOAEL: 50 ppm (1.57 mg/kg/day for males, 1.59 mg/kg/day for females)	HT-0374
Rabbits, male & female	Subacute dermal toxicity	93.7%	21 days Dose levels: 3, 10, 50, 250 mg/kg/day	NOEL (local): <3 mg/kg/day NOAEL (systemic): 3 mg/kg/day	HT-0488

Species	Test	Purity %	Guideline, duration, doses and conditions	Result	Study number
Rats, male & female	Chronic feeding toxicity	97.2%	92 weeks Dose levels: 2.5, 5, 10 ppm	NOEL:5 ppm (0.270 mg/kg/day for males, 0.283 mg/kg/day for females) NOAEL:10 ppm (0.487 mg/kg/day for males, 0.598 mg/kg/day for females)	HT-0001 HT-1001
Rats, male & female	Chronic feeding toxicity and carcinogenicity	97.0%	2 years Dose levels: 10, 30, 100 ppm	NOEL & NOAEL: 10 ppm (0.5 mg/kg/day) Carcinogenicity: not carcinogenic	HT-0006 HT-0193 HT-0194
Rats, male & female	2 generation reproduction, feeding	94.6%	Dose levels: 10, 40 or 120 ppm	Parental NOAEL: 10 ppm (0.7 mg/kg/day) Pup NOAEL: 40 ppm (2.3-5.4 mg/kg/day) Reproduction NOAEL: 120 ppm (7.4-15.2 mg/kg/day)	HT-0452 HT-0513
Rats, male & female	Teratogenicity and embryotoxicity, oral	96.6%	8 or 25 mg/kg/day	Maternal NOAEL: 8 mg/kg/day Developmental NOAEL: 25 mg/kg/day Teratogenicity: not teratogenic	HT-0382
Rabbits, male & female	Teratogenicity and embryotoxicity, oral	96.6%	Dose levels: 3, 10 or 30 mg/kg/day	Maternal NOAEL: 10 mg/kg/day Developmental NOAEL: 30 mg/kg/day Teratogenicity: not teratogenic	HT-0367
Rat	Hershberger assay	99.7%	Dose levels: 0.75, 1.5 or 3 mg/kg daily for 5 days	No antiandrogenicity No androgenicity	HT-0551

Table C.Mutagenicity profile of the technical material based on in vitro and in
vivo tests

Species	Test	Durity	Guideline, duration,	Result	Study number
		%	doses and conditions		-
Salmonella typhimurium (TA1535, TA1537, TA1538) Escherichia coli (W3102)	Reverse mutation	98.5%	10, 100, 1000 (with and without metabolic activation), 10000 (without metabolic activation) μg/plate or 0, 10, 100, 1000 μg/ml	Negative	HT-0142
Salmonella typhimurium (TA100, TA100 nit , TA98, TA98 nit)			10, 100, 1000 (for technical), 0, 100, 500, 1000, 2000 (for purified) μg/plate, with and without S9 mix	Slightly mutagenic in TA100 strain but not in TA100 nit strain.	
Salmonella typhimurium (TA100, TA98, TA1535, TA1537, TA100NR, TA100 1,8-DNP ₆) Escherichia coli (WP2uvrA)	Reverse mutation	94.7%	100, 200, 500, 1000, 2000 or 5000 μg/plate, with and without S9 mix	Slightly mutagenic in TA100 strain but not in TA100 NF strain.	
Bacillus subtilis (H17, M45 rec ⁻) Escherichia coli (W- 3623 pol A ⁻ , uvr A ⁻ , rec A ⁻ , wild type) Salmonella typhimurium (TA1538 uvrB ⁻ , TA1978)	Rec-assay	98.5%	10, 100, 1000 or 10000 μg/disk, without metabolic activation	Negative	HT-0142
The host: Male ICR mouse The indicator organism: Salmonella typhimurium G46	Host-mediated assay	98.5%	100 or 200 mg/kg	Negative	HT-0142
Chinese hamster ovary cells (CHO-K1)	<i>In vitro</i> chromosomal aberration		75, 150 or 300 μg/ml (+S9, 2 +14 and 2+22 h) 0, 3, 10 or 30 μg/ml (-S9 8, 16 and 24 h)	Negative	HT-0420
	Mammalian cel gene mutation	94.7%	10^{-5} , 3x10 ⁻⁵ , 10 ⁻⁴ or 3x10 ⁴ M, with and without S9 mix		HT-0387
Mouse embryo primary cultured cell	Sister chromatid exchange	98.6%	10⁻⁵, 5x10⁻⁵or 10⁻⁴ M	Negative	HT-0208
Male ICR mice	<i>In vivo</i> chromosomal aberration	96.8%	200, 400 or 800 mg/kg (6, 24 and 48 h)	Negative	HT-0235
Male Sprague-Dawley rats		96.8%	100, 200 or 400 mg/kg (6, 24 and 48 h) 20, 40 or 80 mg/kg x 5 (24 h interval, sacrificed 6h after the last dose)	Negative	HT-0258
Male ICR mice	Micronucleus test	96.8%	200, 400, 800 or 1600 mg/kg (24 h)	Negative	HT-0234

Species	Test	Purity %	Guideline, duration, doses and conditions		Study number
Male Sprague- Dawley rat hepatocytes			300 mg/kg (3, 12 and 24 h)	Negative	HT-0444
Male ICR mice and male Sprague- Dawley rats	Dominant lethal assay	98.5%	20 or 200 mg/kg (mouse) and 0, 2, 7 or 20 mg/kg (rat) daily for 5 days	Negative	HT-0210

Table D. Ecotoxicology profile of the technical material

Species	Test	Purity %	Guideline, duration, doses and conditions	Result	Study number
Daphnia magna (48 hours)	Acute toxicity to aquatic invertebrates (<i>Daphnia</i>)		0, 0.0020, 0.0043, 0.010, 0.020, 0.040, 0.084, 0.180 and 0.340 mg/l (Measured)	EC ₅₀ (48 hour): 0.0086 mg/l NOEC (48 hour): < 0.002 mg/l	HW-0328
Rainbow trout Salmo gairdneri (96 hours)	Acute toxicity to fish		0, 0.26, 0.44, 0.86, 2.0 and 7.0 mg/l (Measured)	LC ₅₀ (96 hour): 1.3 mg/l NOEC (96 hour): 0.44 mg/l	HW-0329
Bluegill sunfish <i>Lepomis</i> <i>macrochirus</i> (96 hours)	Acute toxicity to fish		0, 1.0, 0.38, 0.69, 1.2 and 6.4 mg/l (Measured)	LC ₅₀ (96 hour): 2.5 mg/l NOEC (96 hour): 0.69 mg/l	HW-0330
Selenastrum capricornutum (96 hours)	Effects on algal growth	94.5%	0, 0.24, 0.61, 0.92, 1.9 and 4.8 mg/l (Measured)	EC ₅₀ (96 hour): 1.3 mg/l NOEC (96 hour): 0.61 mg/l	HW-0327
Honey bee	Acute oral to bee	94.6%	0, 0.021, 0.047, 0.10, 0.23 and 0.50 µg a.s./bee	LD ₅₀ (48 hours): 0.20 µg a.s./bee	HW-0481
Honey bee	Acute contact to bee	94.6%	0, 0.063, 0.13, 0.25, 0.50 and 1.0 μg a.s./bee	LD ₅₀ (48 hours): 0.16 µg a.s./bee	HW-0481
Mallard duck	Acute oral toxicity	94.5%	0, 65, 129, 259, 517 and 1034 mg/kg b.w.	LD ₅₀ : > 1034 mg/kg b.w. NOEL: 129 mg/kg b.w.	HW-0243
Bobwhite quail	Acute oral toxicity	94.5%	0, 16, 32, 65, 129 and 259 mg/kg b.w.	LD ₅₀ : 23 mg/kg b.w. NOEL: < 16 mg/kg b.w.	HW-0242
Mallard duck	Short-term dietary toxicity		0, 313, 625, 1250, 2500 and 5000 ppm	LC ₅₀ : 1773 ppm NOEC: < 313 ppm	HW-0255
Bobwhite quail	Short-term dietary toxicity	94.5%	0, 39, 78, 156, 313 and 625 ppm	LC ₅₀ : 126 ppm NOEC: 39 ppm	HW-0254

ANNEX 2

REFERENCES

Author and year or study number	Study title. Study identification number. Report identification number. Company conducting the study.
Sumitomo Chemical	FAO/WHO Specifications for Pesticides – Proposers (Sumitomo's) completed
Co. Ltd, 10/2006	template with (i) Manufacturing Process and batch test details (Confidential)
00. Etd, 10/2000	
	& (ii) specifications including physico-chemical properties, toxicological
	summaries, comments & references (Non-confidential)
Sumitomo Chemical	Proposers (Sumitomo's) specifications - Fenitrothion TC, EC, WP and UL and
Co. Ltd, 03/2007	methods of analysis – March 2007 updated version of October 2006
	specifications
Sumitomo Chemical	Proposers (Sumitomo's) specifications - Fenitrothion TC, EC, WP and UL and
Co. Ltd, 04/2009	methods of analysis – April 2009 updated version of march 2007
	specifications
CIPAC 1980	CIPAC Handbook 1A - Analysis of Technical and Formulated Pesticides
CIPAC 1985	CIPAC Handbook 1C - Analysis of Technical and Formulated Pesticides
BCPC – Ed C Tomlin	The e-Pesticide Manual (Twelfth Edition) Version 2.2
2002-2003	(British Crop Protection Council)
RSC, Roberts, T. et	Metabolic Pathway of Agrochemicals Pt 2 Insecticides and Fungicides Pages
al 1999	314-325
Report No. HP-0136	Fenitrothion -Vapour Pressure
	Sumitomo Chemical Co., Ltd.
Report No. HP-0140	Fenitrothion: Determination of the physico-chemical properties
	Sumitomo Chemical Co., Ltd.
Report No. HP-0133	Determination of boiling point of fenitrothion
	Sumitomo Chemical Co., Ltd.
Report No. HP-0137	Solubility of fenitrothion in water
	Sumitomo Chemical Co., Ltd.
Report No. HP-0145	Partition coefficient (n-octanol; water – K $_{o/w}$) of [14C] fenitrothion
Report No. THE-0145	Sumitomo Chemical Co., Ltd.
Report No. HM-0094	Hydrolysis of fenitrothion in water as a function of pH at 25°C Sumitomo
	Chemical Co., Ltd.
Report No. HM-0093	Photodegradation of fenitrothion in water
	Sumitomo Chemical Co., Ltd.
Report No. HT-0353	Acute oral toxicity of Sumithion in rats
Report No. 111-0000	Sumitomo Chemical Co., Ltd.
Report No. HT-0187	Acute oral, subcutaneous and dermal toxicities of Sumithion technical in mice
	and rats
	Sumitomo Chemical Co., Ltd.
Depart No. UT 0252	
Report No. HT-0352	Acute inhalation toxicity of Sumithion in rats
Papart No. HT 0201	Sumitomo Chemical Co., Ltd. Primary eye and skin irritation tests of Sumithion ^R technical in rabbits
Report No. HT-0201	
	Sumitomo Chemical Co., Ltd.
Report No. HT-0181	Skin sensitization test of Sumithion technical in guinea pigs
	Sumitomo Chemical Co., Ltd.
Report No. HT-0512	An acute study of the potential effects of orally administered fenitrothion on
	behavior and neuromorphology in rats
	Sumitomo Chemical Co., Ltd.
Report No. HT-0538	Six month feeding study of Sumithion, Sumioxon and p-nitrocresol in rats
	Sumitomo Chemical Co., Ltd.
Report No. HT-0520	A 3-month dietary study of the potential effects of fenitrothion on behavior,
	neurochemistry and neuromorphology in rats
	Sumitomo Chemical Co., Ltd.
Report No. HT-0374	One year dietary toxicity study in dogs
	Sumitomo Chemical Co., Ltd.

Author and year or	Study title. Study identification number. Report identification number.
study number	Company conducting the study.
Report No. HT-0488	21-day dermal toxicity study in rabbits with Sumithion T.G. Sumitomo Chemical Co., Ltd.
Report No. HT-0001	Ninety-two week feeding study of Sumithion in rats with special reference to
	cholinesterase activity
	Sumitomo Chemical Co., Ltd.
Report No. HT-1001	Sumithion: 92-week feeding study: Individual data
	Sumitomo Chemical Co., Ltd.
Report No. HT-0006	Two-year dietary administration in the rat
	Sumitomo Chemical Co., Ltd.
Report No. HT-0193	104-week chronic administration in rats Project No. 343-107:Individual animal
•	data Volume I
	Sumitomo Chemical Co., Ltd.
Report No. HT-0194	104-week chronic administration in rats Project No. 343-107: Individual
	histopathology findings
	Sumitomo Chemical Co., Ltd.
Report No. HT-0452	Reproductive effects of Sumithion administered orally in feed to
	Crl:CD®(SD)BR rats for two generations
	Sumitomo Chemical Co., Ltd.
Report No. HT-0513	Reproductive effects of Sumithion administered orally in feed to
	Crl:CD®(SD)BR rats for two generations
	Sumitomo Chemical Co., Ltd.
Report No. HT-0382	Teratology study in rats with Sumithion
	Sumitomo Chemical Co., Ltd.
Report No. HT-0367	Teratology study in rabbits
	Sumitomo Chemical Co., Ltd.
Report No. HT-0551	Evaluation of a 5-day Hershberger assay using young mature male rats:
	methyltestosterone and p,p '-DDE, but not fenitrothion, exhibited androgenic
	or antiandrogenic activity <i>in vivo</i> . J. Toxicol. Sci. 25, (5), 403-415
Report No. HT-0142	Studies on mutagenicity of Sumithion ^R with bacterial systems
Report No. 111-0142	Sumitomo Chemical Co., Ltd.
Report No. HT-0259	Mutagenicity tests of Sumithion with nitroreductase-defective bacteria
	Sumitomo Chemical Co., Ltd.
Hara, M. <i>et al</i> ., 1989	Mutagenicity studies on fenitrothion in bacteria and mammalian cells
	Mutation Research, 222, 53-61, Report No. HT-0431
Report No. HT-0420	<i>In vitro</i> chromosomal aberration test of Sumithion in Chinese hamster ovary
•	cells (CHO-K1) in culture
	Sumitomo Chémical Co., Ltd.
Report No. HT-0387	In vitro gene mutation test of Sumithion in V79 Chinese hamster cells in
-	culture
	Sumitomo Chemical Co., Ltd.
Report No. HT-0208	Effects of fenitrothion on sister chromatid exchanges (SCE) in cultured mouse
	embryo cells
	Sumitomo Chemical Co., Ltd.
Report No. HT-0235	In vivo chromosomal aberration test of Sumithion ^R on bone marrow cells of
	mice
	Sumitomo Chemical Co., Ltd.
Report No. HT-0258	<i>In vivo</i> chromosomal aberration test of Sumithion ^R on bone marrow cells of
	rats
	Sumitomo Chemical Co., Ltd.
Report No. HT-0234	The micronucleus test of Sumithion ^R
Doport No. UT 0444	Sumitomo Chemical Co., Ltd.
Report No. HT-0444	In vivolin vitro unscheduled DNA synthesis (UDS) test of Sumithion in rat
	hepatocytes Sumitomo Chemical Co., Ltd.
Report No. HT-0210	Dominant lethal test of Sumithion in rats and mice
	Sumitomo Chemical Co., Ltd.

Author and year or study number	Study title. Study identification number. Report identification number. Company conducting the study.
Report No. HW-0328	Acute toxicity of fenitrothion to <i>Daphnia magna</i> Sumitomo Chemical Co., Ltd.
Report No. HW-0329	Acute flow-through toxicity of fenitrothion to rainbow trout (<i>Salmo gairdneri</i>) Sumitomo Chemical Co., Ltd.
Report No. HW-0330	Acute flow-through toxicity of fenitrothion to bluegill sunfish (<i>Lepomis</i> macrochirus) Sumitomo Chemical Co., Ltd.
Report No. HW-0327	Acute toxicity of fenitrothion to <i>Selenastrum capricornutum</i> Prinz Sumitomo Chemical Co., Ltd.
Report No. HW-0481	Fenitrothion -Acute contact and oral toxicity tests with honey bees (<i>Apis mellifera</i>) Sumitomo Chemical Co., Ltd.
Report No. HW-0481	Fenitrothion -Acute contact and oral toxicity tests with honey bees (<i>Apis mellifera</i>) Sumitomo Chemical Co., Ltd.
Report No. HW-0243	Sumitanto Chemical Co., Etd. Sumithion technical grade: An acute oral toxicity study with the mallard Sumitomo Chemical Co., Ltd.
Report No. HW-0242	Sumithion technical grade: An acute oral toxicity study with the bobwhite Sumitomo Chemical Co., Ltd.
Report No. HW-0255	Sumithion technical grade: A dietary LC ₅₀ study with the mallard Sumitomo Chemical Co., Ltd.
Report No. HW-0254	Sumithion technical grade: A dietary LC_{50} study with the bobwhite Sumitomo Chemical Co., Ltd.
Report No. HA-0139	Analysis of the composition of Sumithion technical grade Sumitomo Chemical Co., Ltd.
APVMA	Comparison of Manufacturing Process, Quality control, specifications and
March 2007	batch analyses information for fenitrothion active constituent submitted to WHO with the information submitted to APVMA (Australian Pesticides and Veterinary Medicines Authority)
Sumitomo Chemical, 9/10/2007, revised 30/04/2008	WHO with the information submitted to APVMA (Australian Pesticides and Veterinary Medicines Authority) Proposers reply to the JMPS evaluation questions on the Fenitrothion data submission, both the confidential and non-confidential sections, from JMPS 2007 Closed Meeting
Sumitomo Chemical, 9/10/2007, revised 30/04/2008 Mikami, N., <i>et. al.</i> , 1977	WHO with the information submitted to APVMA (Australian Pesticides and Veterinary Medicines Authority) Proposers reply to the JMPS evaluation questions on the Fenitrothion data submission, both the confidential and non-confidential sections, from JMPS 2007 Closed Meeting Toxicity Study of S-methylfenitrothion
Sumitomo Chemical, 9/10/2007, revised 30/04/2008 Mikami, N., <i>et. al.</i> , 1977 Toia, R.F., <i>et. al.,</i> 1980	 WHO with the information submitted to APVMA (Australian Pesticides and Veterinary Medicines Authority) Proposers reply to the JMPS evaluation questions on the Fenitrothion data submission, both the confidential and non-confidential sections, from JMPS 2007 Closed Meeting Toxicity Study of S-methylfenitrothion Identification and Toxicological Evaluation of Impurities in Technical Malathion and Fenthion
Sumitomo Chemical, 9/10/2007, revised 30/04/2008 Mikami, N., <i>et. al.</i> , 1977 Toia, R.F., <i>et. al.,</i>	 WHO with the information submitted to APVMA (Australian Pesticides and Veterinary Medicines Authority) Proposers reply to the JMPS evaluation questions on the Fenitrothion data submission, both the confidential and non-confidential sections, from JMPS 2007 Closed Meeting Toxicity Study of S-methylfenitrothion Identification and Toxicological Evaluation of Impurities in Technical
Sumitomo Chemical, 9/10/2007, revised 30/04/2008 Mikami, N., <i>et. al.</i> , 1977 Toia, R.F., <i>et. al.</i> , 1980 Sumitomo Chemical,	 WHO with the information submitted to APVMA (Australian Pesticides and Veterinary Medicines Authority) Proposers reply to the JMPS evaluation questions on the Fenitrothion data submission, both the confidential and non-confidential sections, from JMPS 2007 Closed Meeting Toxicity Study of S-methylfenitrothion Identification and Toxicological Evaluation of Impurities in Technical Malathion and Fenthion Method of Analysis of the composition (Fenitrothion content) of Sumithion TC and formulations by HPLC, Sumitomo Chemical Co., Ltd. Report No. CIPAC Collaborative Trial of the analysis of Fenitrothion in TC and Formulations by HPLC, Sumitomo Chemical Co., Ltd. Report No.
Sumitomo Chemical, 9/10/2007, revised 30/04/2008 Mikami, N., <i>et. al.</i> , 1977 Toia, R.F., <i>et. al.</i> , 1980 Sumitomo Chemical, 2008 Sumitomo Chemical,	 WHO with the information submitted to APVMA (Australian Pesticides and Veterinary Medicines Authority) Proposers reply to the JMPS evaluation questions on the Fenitrothion data submission, both the confidential and non-confidential sections, from JMPS 2007 Closed Meeting Toxicity Study of S-methylfenitrothion Identification and Toxicological Evaluation of Impurities in Technical Malathion and Fenthion Method of Analysis of the composition (Fenitrothion content) of Sumithion TC and formulations by HPLC, Sumitomo Chemical Co., Ltd. Report No. CIPAC/4602/m CIPAC Collaborative Trial of the analysis of Fenitrothion in TC and Formulations by HPLC, Sumitomo Chemical Co., Ltd. Report No. CIPAC/4603/R Method of Analysis of the S-Methyl fenitrothion content of Sumithion TC and formulations by HPLC, Sumitomo Chemical Co., Ltd. Report No.
Sumitomo Chemical, 9/10/2007, revised 30/04/2008 Mikami, N., <i>et. al.</i> , 1977 Toia, R.F., <i>et. al.</i> , 1980 Sumitomo Chemical, 2008 Sumitomo Chemical, 2008	 WHO with the information submitted to APVMA (Australian Pesticides and Veterinary Medicines Authority) Proposers reply to the JMPS evaluation questions on the Fenitrothion data submission, both the confidential and non-confidential sections, from JMPS 2007 Closed Meeting Toxicity Study of S-methylfenitrothion Identification and Toxicological Evaluation of Impurities in Technical Malathion and Fenthion Method of Analysis of the composition (Fenitrothion content) of Sumithion TC and formulations by HPLC, Sumitomo Chemical Co., Ltd. Report No. CIPAC/4602/m CIPAC Collaborative Trial of the analysis of Fenitrothion in TC and Formulations by HPLC, Sumitomo Chemical Co., Ltd. Report No. CIPAC/4603/R Method of Analysis of the S-Methyl fenitrothion content of Sumithion TC and formulations by HPLC, Sumitomo Chemical Co., Ltd. Report No. CIPAC/4503/R Method of Analysis of the S-Methyl fenitrothion content of Sumithion TC and formulations by HPLC, Sumitomo Chemical Co., Ltd. Report No. CIPAC/4545/m CIPAC Peer Validation of the determination of S-methyl fenitrothion in Fenitrothion in Fenitrothion Technical and Formulations by HPLC Sumitomo Chemical Co.,
Sumitomo Chemical, 9/10/2007, revised 30/04/2008 Mikami, N., <i>et. al.</i> , 1977 Toia, R.F., <i>et. al.</i> , 1980 Sumitomo Chemical, 2008 Sumitomo Chemical, 2008 Sumitomo Chemical, 2007 Sumitomo Chemical,	 WHO with the information submitted to APVMA (Australian Pesticides and Veterinary Medicines Authority) Proposers reply to the JMPS evaluation questions on the Fenitrothion data submission, both the confidential and non-confidential sections, from JMPS 2007 Closed Meeting Toxicity Study of S-methylfenitrothion Identification and Toxicological Evaluation of Impurities in Technical Malathion and Fenthion Method of Analysis of the composition (Fenitrothion content) of Sumithion TC and formulations by HPLC, Sumitomo Chemical Co., Ltd. Report No. CIPAC Collaborative Trial of the analysis of Fenitrothion in TC and Formulations by HPLC, Sumitomo Chemical Co., Ltd. Report No. CIPAC/4603/R Method of Analysis of the S-Methyl fenitrothion content of Sumithion TC and formulations by HPLC, Sumitomo Chemical Co., Ltd. Report No. CIPAC/4603/R Method of Analysis of the S-Methyl fenitrothion content of Sumithion TC and formulations by HPLC, Sumitomo Chemical Co., Ltd. Report No. CIPAC/4603/R Method of Analysis of the S-Methyl fenitrothion content of Sumithion TC and formulations by HPLC, Sumitomo Chemical Co., Ltd. Report No. CIPAC/4545/m CIPAC Peer Validation of the determination of S-methyl fenitrothion in